ABSORBABLE THREADED SUTURE ANCHOR

MEMOSORBTM







Depuis 1714

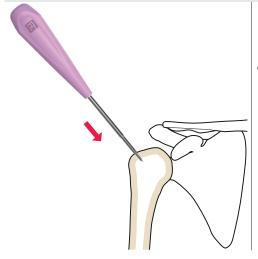
MEMOSORB™ SYSTEM

- The MEMOSORB™ system was designed to reattach soft tissues (tendon or ligament) to bone.
- Each anchor is supplied on an implant holder and with a single-use tap that will be used to prepare the fixation point in

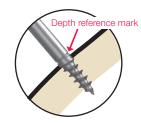
PLANNING

- Plan the position of the anchor near the soft tissues being reattached.
- For an effective hold, the anchor must cross one bone cortex (monocortical hold).

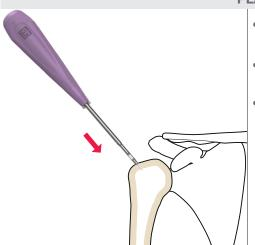
TAPPING



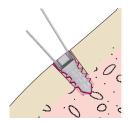
• Prepare the hole using the single-use tap (pink handle) by inserting it to the depth reference mark.

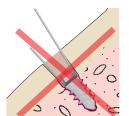


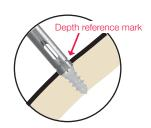
PLACEMENT OF DEFINITIVE IMPLANT



- Using the implant holder (purple handle), screw the anchor until the depth mark is reached.
- Release the sutures and needles from the implant holder.
- Check the anchor's hold in the bone. Make sure the suture slides in the eyelet and that it does not get cut on a sharp bone edge.







SUTURE



- Reattach the soft tissues using one (or more) of the suture/needle combinations, then knot them to bring the soft tissues as close as possible to the anchor. Finish by tightening the suture knots.
- Depending on the size of the tissue fragment being repaired, several anchors may be needed to ensure effective reattachment.



lépine Algérie 9 rue philosophe Tabrizi Les sources Bir Mourad Rais - ALGER lepine-algerie@groupe-lepine.com

lépine Italia

Via Cassanese 100, 20090 Segrate (Milano) lepine-italia@groupe-lepine.com lépine Deutschland Ohle Ring 23-25

lepine-maroc@groupe-lepine.com

lépine Maroc 79 avenue IBN SINA 10080 RABAT - AGDAL lépine Ibérica J.J. Tadeo Murguía, 3 y 5 Bajos

Stade-Wiepenkathen, 21684 20304 IRÚN (GUIPÚZCOA) lepine-deutschland@groupe-lepine.com lepine-iberica@groupe-lepine.com

175 rue Jacquard - CS 50307 69727 Genay Cedex - FRANCE Tél. +33 (0)4 72 33 02 95 Fax +33 (0)4 72 35 96 50

